



#### Guinea

September 2022

2020

2020

2020

2020

2020

2020

2.79

53.45

10.60

38.00

8.00

43.70

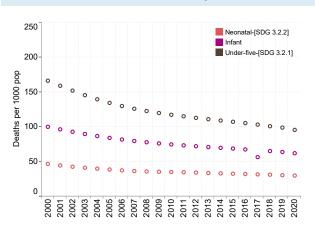
## **Overview**

Demographics and socioeconomics (Data source: WHO 2022; UNDP 2022; The WorldBank 2022)			
Total surface area (000's sq.km)	2020	245.72	Demographic growth (%)
GDP growth (annual %)	2020	2.81	Density of population (people per sq.km)
GDP per capita (Per capita in US\$)	2020	1,194.04	Inflation rate (%)
Human Development Index	2020	0.48	Number of health districts
Population size (in thousands)	2020	13,132.79	Number of Regions or Provinces
			Poverty rate (%)

## **Health Impact**

#### Age based mortality (Data source: WHO 2022)

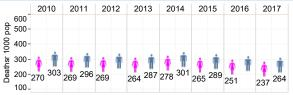
#### Under-five, Infant and neonatal mortality rates



#### **Adolescent mortality rate** 900



## **Adult mortality rate**



#### Life expectancy (LE)

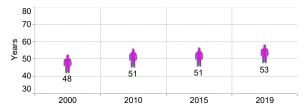
(Data source: WHO 202



#### Healthy life expectancy at birth (HALE)

(Data source: WHO 2022)

Mortality by cause



#### Disease based incidence/prevalence (Data source: WHO 2022; UNAIDS 2022

2020 Hepatitis B incidence per 100 000 population [SDG 3.3.4] 2020 13 Hepatitis B surface antigen prevalence (%) 320 Malaria incidence rate (per 1000 pop. at risk) [SDG 3.3.3] 2020 Malaria parasite prevalence among children aged 6-59 months (%) 2020 TB incidence rate [SDG 3.3.2] (per 100 000 population) 2020 179

#### (Data source: WHO 2022) Death rate due to road traffic injuries/100 000 pop [SDG 3.6.1]

Mortality rate attributed to exposure to unsafe WASH services/100 000 pop [SDG 3.9.2]

Mortality rate attributed to unintentional poisoning/100000 pop [SDG 3.9.3] Number of victims of intentional homicide/100 000 pop Premature NCD mortality/100 000 pop [SDG 3.4.1]

25.0 6.3

2.1 3.0

0

39.6

48.3

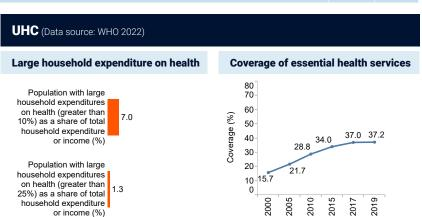
Suicide rate/100 000 pop [SDG 3.4.2]

aho.afro.who.int 49

## **Health Outcomes**

Determinants of health (Data source: WHO 2022; UNICEF/SOWC 2022)		
Annual mean levels of fine particulate matter (population-weighted) - SDG 11.6.2 (µg/m³)	2016	53
Children aged 1-14 years who experienced physical punishment and/or psychological aggression by caregivers in last month (%)-SDG 16.2.1	2019	89
Children under 5 years who are stunted [SDG 2.2.1] (%)	2020	29
Children under 5 years who are wasted [SDG 2.2.2] (%)	2020	9
Drinking-water services [SDG 6.1.1] (%)	2020	64
Intimate partner violence prevalence [SDG 5.2.1] (%)	2020	21
Population with primary reliance on clean fuels -[SDG 7.1.2] (%)	2018	5
Sanitation services [SDG 6.2.1a/6.2.1b] (%)	2020	30
Tobacco use among persons aged 15+ years - [SDG 3.a.1] (%)	2018	
Total alcohol per capita (15+ years) consumption [SDG 3.5.2] (litres of pure alcohol)	2018	1

# Health security International Health Regulations (IHR) core capacities index – [SDG 3.d.1] Source: WHO/AFRO 2022



# **Functionality of Health System (Health Ouputs)**

Health services index	【 (Data source: WHO/AFRO 2022)			
Access	Demand	Quality	Resilience	Overall functionality
42 Access to health services (%)	53  Demand for health services (%)	Quality of care (%)	39  Health system resilience (%)	47 health system performance(%)

# **Health System**

Human resource (Data source: WHO/AFRO 2022)		
Density of specialists doctors (per 1000 population)	2018	0.1

Master facility list (Data source: WHO/AFRO 2022)			
Health facility density and distribution (per 10,000 pop.)	2020		
Health infrastructure readiness	2020		
Number of hospital beds	2020		
Number of ICU Beds	2021	50.0	

### **Funds**

Health financing (Data source: WHO/AFRO 2022)		
Domestic general government health expenditure (GGHE-D) as percentage of general government expenditure (GGE) (%)	2018	4.1
Domestic Health Expenditure (DOM) as % of Current Health Expenditure (CHE)	2019	90.1
External Health Expenditure (EXT) as % of Current Health Expenditure (CHE)	2019	9.9
National budget allocated to health (%)	2019	4.1
Total current health expenditure (CHE) as percentage of gross domestic product (GDP) (%)	2019	4.0

aho.afro.who.int 50